



AR111 16W DIM LED Lamp DIMMABLE



A state of the art LED source and advanced driver, control, and thermal components comprise an integrated LED system with superior lifetime performance. Exceptional optics creates enhanced color uniformity and high lumen output, providing the quality and brightness of light produced by conventional light sources.

| Lamp Features | | | | | |
|---------------------------|--------------------------------------|--|--|--|--|
| Equivalent Source | 100W Halogen | | | | |
| Typical Power Consumption | 14.5W | | | | |
| Max. Power Consumption | 16W | | | | |
| LED Source | 16*1W Nichia 757 | | | | |
| Base / Socket | Screw Terminal / G53 Pin | | | | |
| Beam Spread | Narrow Flood, Flood, Wide Flood | | | | |
| Operating Temperature | -20°C to +40°C | | | | |
| MOL | 1.97", 50mm (ST) / 2.17", 55mm (G53) | | | | |
| Voltage | AC/DC 12V | | | | |
| Rated Life | 25,000 hours | | | | |
| Certifications | FC ROHS CE | | | | |

benefits

Reduced Energy Consumption

Uses up to 90% less power than incandescent bulbs

Long-Lasting

Lasts up to 10 times as long as compact fluorescents (CFLs) and up to 100 times longer than incandescents

Durable

A solid-state device with no moving parts. Contains no fragile filaments or tubes as in incandescent bulbs. The electronic chip is encapsulated in an epoxy substrate, which provides a protective seal against outside or foreign elements. Resistant to heat, cold and shock.

More Efficient

Can generate twice the brightness of light (Lumens) at a fifth the wattage of an incandescent

Customizable

Highly customizable (color, beam spread, base, etc.) to fit all lighting needs

No Heat Build Up

Generates little to no heat during operation. This optimizes energy-efficiency (incandescent bulbs emit up to 98 percent of their energy as heat) and reduces demonds on air-conditioning

Mercury Free

No mercury is used in the manufacturing of LEDs

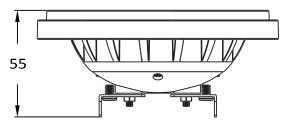
| Specifications | | Cool White |
|-----------------------------|-------------------|------------|
| Color Temperature | 2700K / 3000K | 5700K |
| Lumen Output | 1120 Lm / 1230 Lm | 1455 Lm |
| Efficacy | 70 Lm/W / 77 Lm/W | 91 Lm/W |
| Color Rendering Index (CRI) | 80+ | 70+ |



AR111 16W DIM LED Lamp

DIMMABLE

Dimensions (in/mm) - Ø: 111



Base G53 Net Weight (g) 210

Base Screw Terminal (ST) Net Weight (g) 210

| Ordering Information | example: | NV/AR111/16.1, | D/WW/NFL/5 | 3/N |
|---|---|--|-------------------------------------|----------------|
| product | color | beam spread | base | LED source |
| NV/AR111/16.1/D - AR1116*1W Dimmable | W27 - 2700K WW - 3000K NW - 4000K CW - 5700K | NFL - Narrow Flood FL - Flood WFL - Wide Flood | ST - Screw Terminal 53 - G53 Pin | N - Nichia 757 |


| Beam Spread Key: | Color Key: |
|---|---|
| VNSP – Very Narrow Spot (<7°) NSP – Narrow Spot (7°-15°) | W27 - 2700K |
| SP – Spot (16°-20°) | WW - 3000K |
| NFL – Narrow Flood (21°-30°) | NW - 4000K C50 - 5000K CW - 5700K |
| FL - Flood (31°-40°) | |
| WFL-Wide Flood (41°-60°) | |
| VWFL – Very Wide Flood (61°+) | |

Product Warranty

Nu Vue warrants this LED lamp will be free from defects in material and workmanship and will operate for a period of 3 years under normal operation and when used in accordance with operating guidelines. During the warranty period, if the product fails to perform as described, Nu Vue's entire liability will be limited to the part or repair or replacement of such a defective product. In no event shall Nu Vue be responsible for removal or reinstallation on any product or for the expenses thereof. The above warranty does not apply to, and Nu Vue makes now warranties with respect to products which have been subjected to misuse, neglect, accident, abuse or operated under conditions that deviate from the parameters, established in Nu Vue's applicable specifications; or have been improperly installed, stored, maintained, repaired or altered by anyone other than Nu Vue; or have had their serial numbers or month and year manufacture or shipment removed, defected or altered. This warranty is given only to the original purchaser and may not be assigned or transferred to any other party. It is the purchaser's obligation to retain appropriate documentation that indicates the date of purchase.



9718 Variel Ave. Chatsworth,CA 91311 866-996-8883 - 818-638-5973 sales@nuvuelighting.com

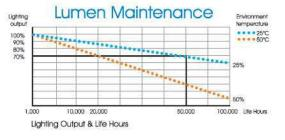


Nu Vue Lighting is a registered trademark of Nu Vue Lighting L.L.C. © 2010 Nu Vue Lighting L.L.C. All Rights Reserved

Warnings & Cautions:

- Suitable for use in open fixtures
- Not for use with emergency exit fixtures or emergency lights
- Not for use in enclosed fixtures or insulated
- air-tight (ICAT) recessed down lights

 Turn off power before lamp inspection,
- installation or removalDo not use where exposed to water or weather
- Not for use outside
- Do not open no serviceable parts inside
- . .

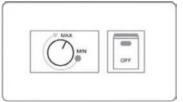




AR111 16W DIM LED Lamp

Dimmer Compatibility





Operating Guidlines:

- NuVue dimmable bulbs are designed to work with smooth dimmers and may not dim properly with the following dimmer types:
 - Sensor dimmers
 - Stepping dimmers
 - Remote control dimmers
 - Dimmers with memory function
 - Dimmers with rating of 1000W or above

Dimmer incompatibility may result in flickering, flashing, and/or abnormal light output at certain dimmer levels. If experiencing any of the afore mentioned problems, try the following:

- Check if other high-power-consumption equipment (such as vacuum cleaners, refrigerators, etc.) is being operated on a shared AC line with the dimmable lamps. For best results, operate dimmable lamps on an independent AC line to avoid overloading the line.
- 2. If possible, increase the number of lamps being used with the dimmer in o rder to raise total power consumption (to over 35 Watts). A power consumption that is too low on an individual dimmer can result in flickering.
- Lamp may not dim immediately after being turned on
- Lamp may emit a bright flash when turned on
- When the dimmer is set at a low level, the lamp may dim further or cease to emit light as a result of fluctuations in power (due to power outage or use of electrical devices such as hair dryer or microwave)
- For best results, use the power switch to power-off rather than turning the dimmer to its lowest setting
- In the case of shared dimmers, particularly at low settings, light emissions of lamps may be different than when connected to an independent dimmer
- If one or more lamps on a shared dimmer cease to emit light, it may be necessary to set the dimmer to 0% before continuing to use the dimmable function within the emitting range
- Dimmers may emit a soft sound while being tuned



9718 Variel Ave. Chatsworth,CA 91311 866-996-8883 - 818-638-5973 sales@nuvuelighting.com Your Authorized Nu Vue Lighting Distributor:

